

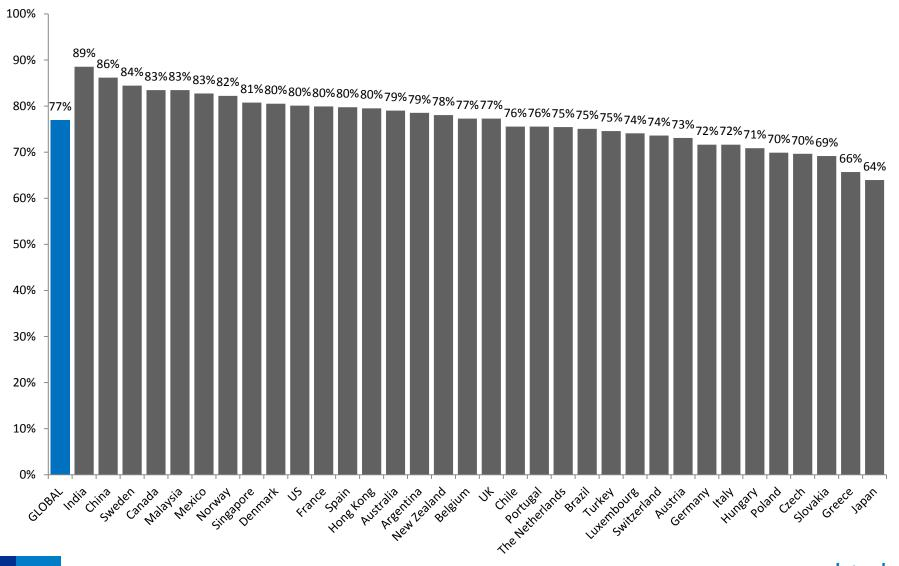
Staffing | Professionals | Search & Selection | HR Solutions | Inhouse Services

## global report Randstad Workmonitor wave 3, 2015 diversity in the workplace incl. quarterly mobility, job change and job satisfaction

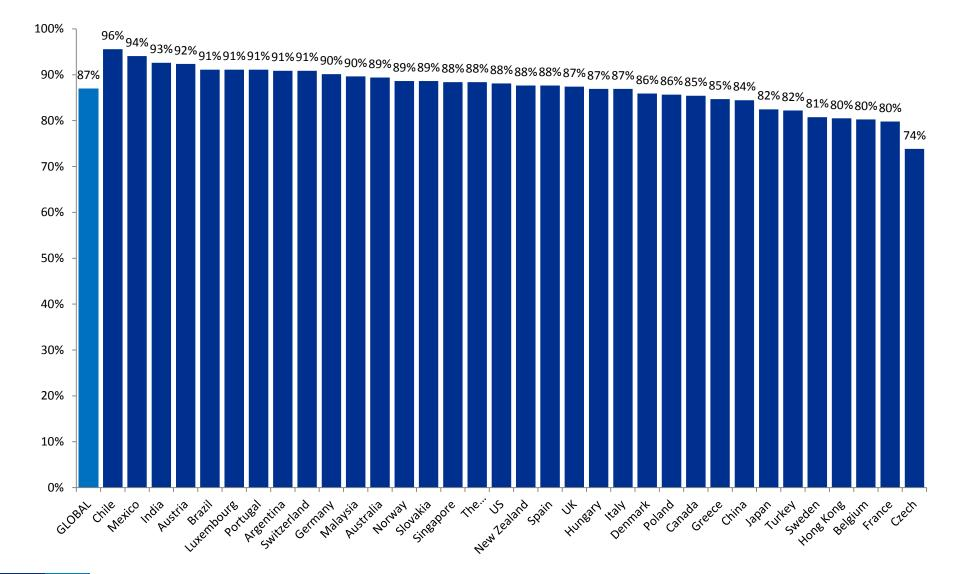
Group Communications Randstad Holding nv September 2015



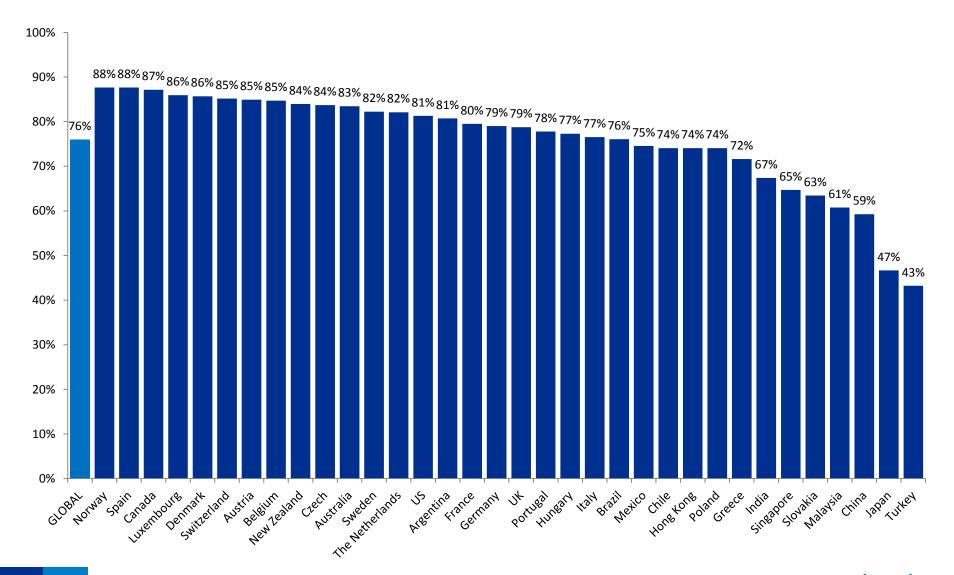
## we have an open and inclusive company culture says 77%



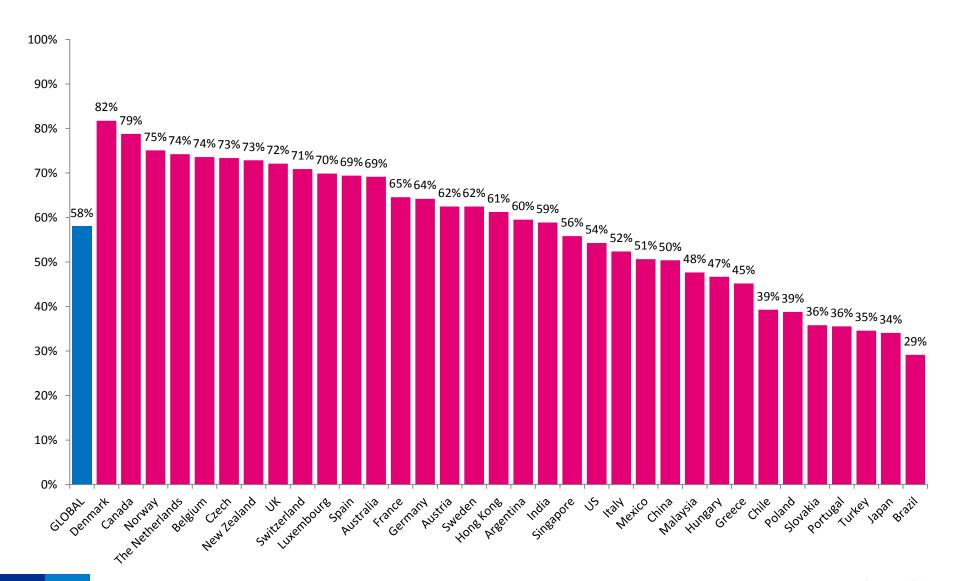
## 87% values diversity in the workplace



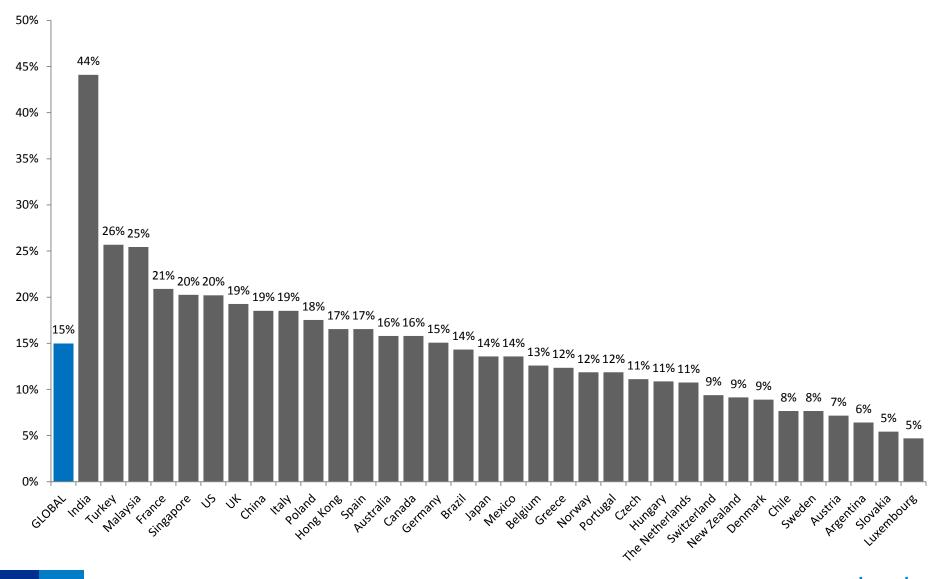
## sexual orientation is not an issue, says 76%



# 58% believes someone's sexual orientation is not an issue in their country

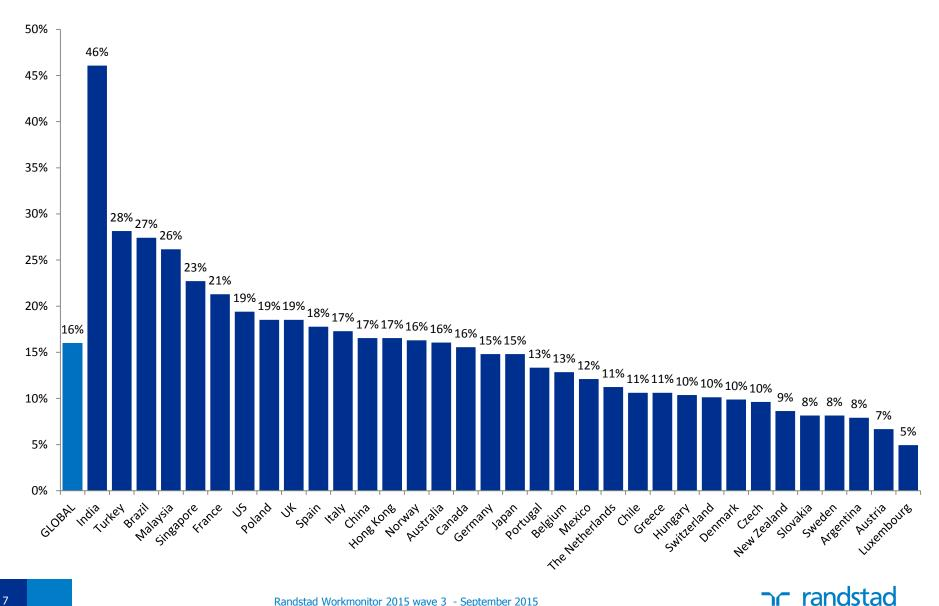


# 15% has been subject to sexual orientation discrimination at work



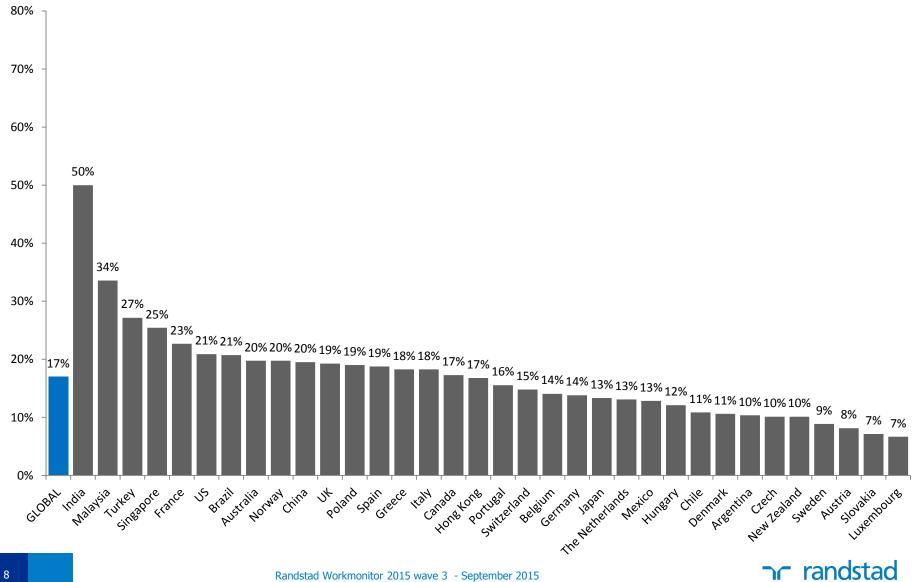
#### הר randstad

## 16% has been subject to religious discrimination at work

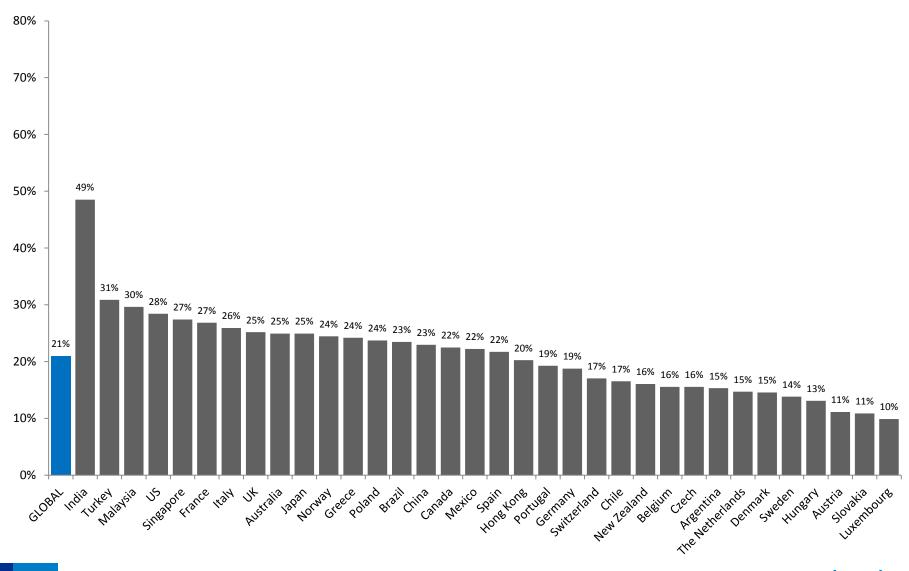


#### Randstad Workmonitor 2015 wave 3 - September 2015

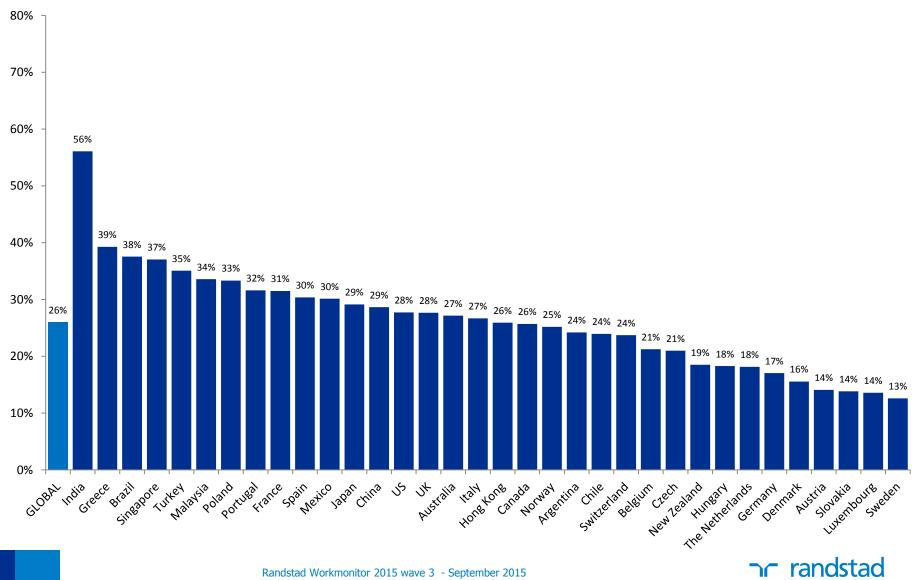
## 17% has been subject to racial discrimination at work



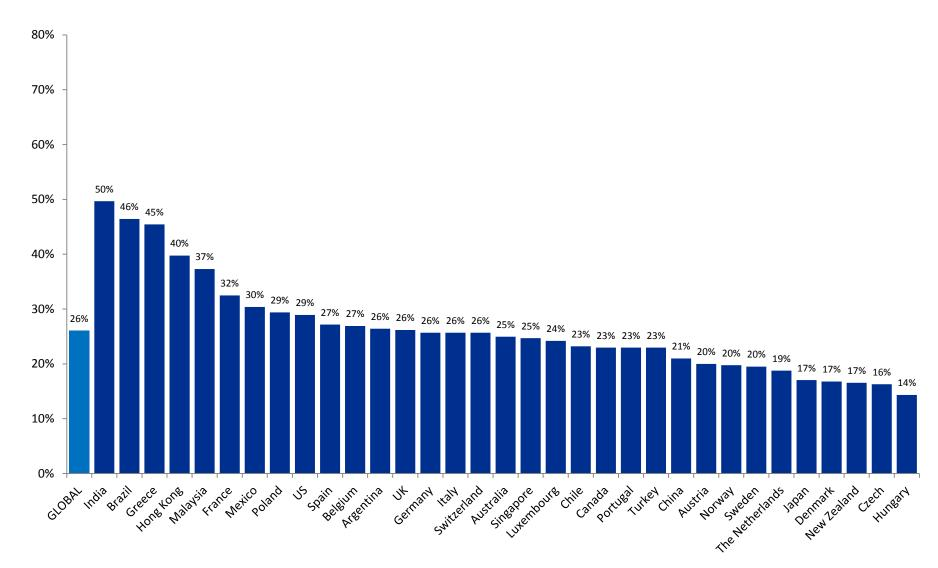
## 21% has been subject to gender discrimination at work



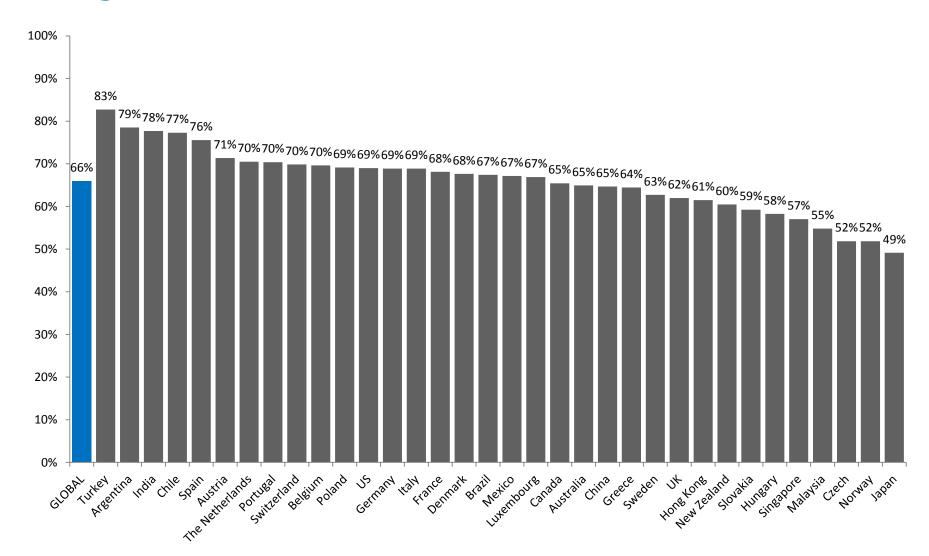
## 26% has been subject to age discrimination at work



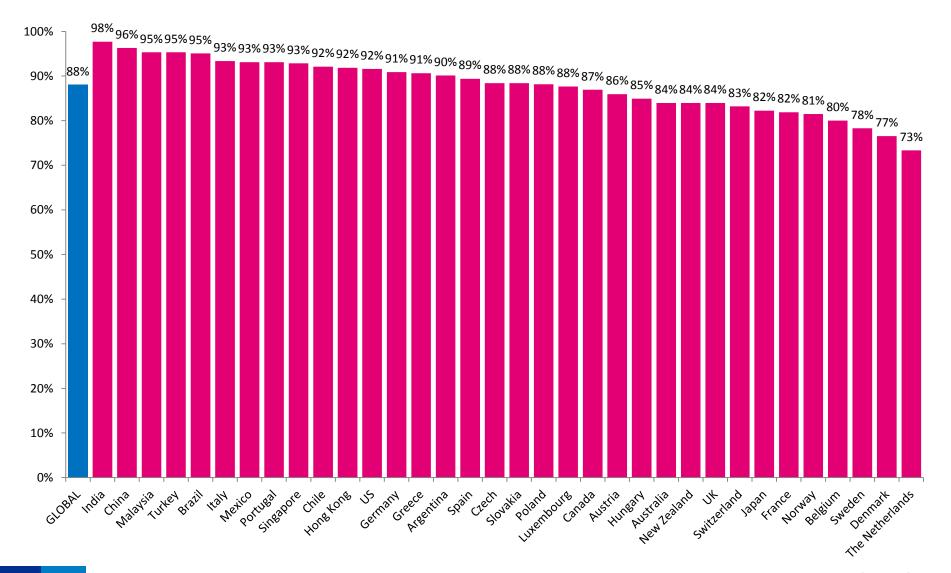
# 26% say that they have 1 (or more) transgender colleague(s)



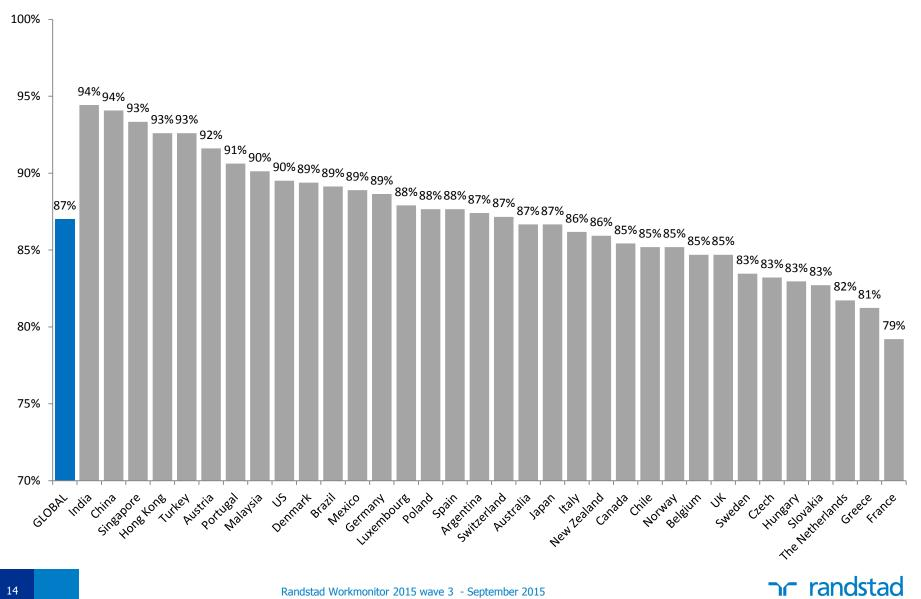
## 66% believes finding a job is harder for transgenders



# 88% points out that they specifically review the company's reputation when looking for a job



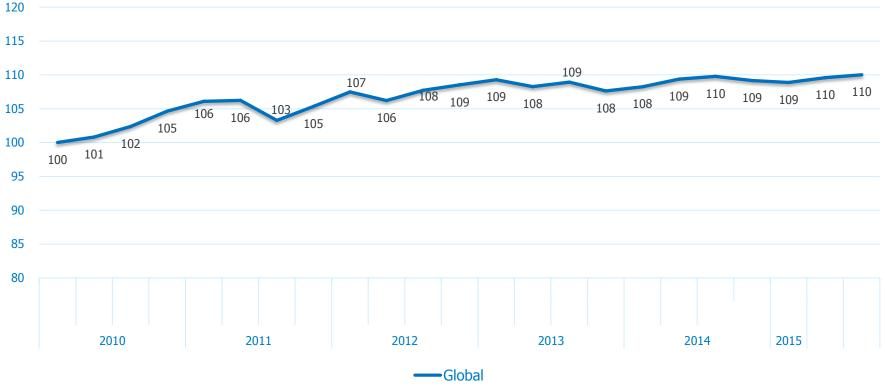
## 87% want to know if the company culture is a fit when looking for a job



## **MOBILITY INDEX**



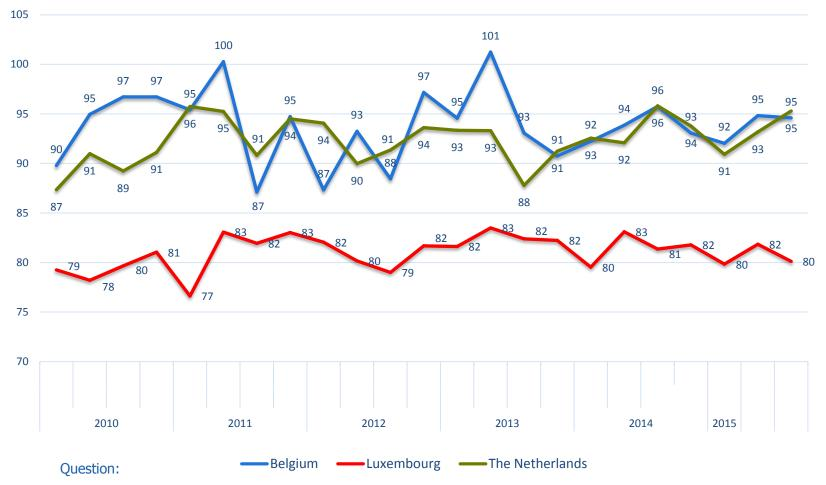
## global Mobility Index flat at 110



#### Question:

- Do you think you will be doing the same or comparable work for a different employer within the next 6 months?
- Do you think you will be doing *different work for a different employer* within the next 6 months?

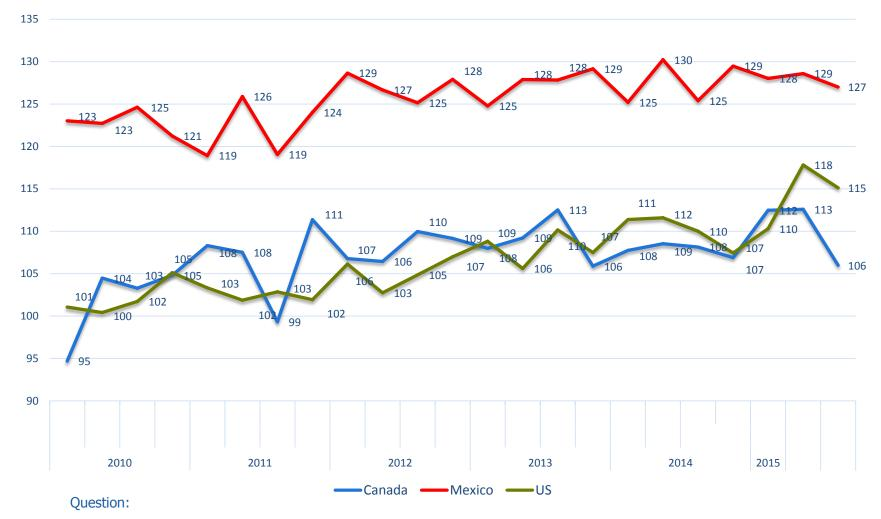
## mobility NL +2; Belgium flat; Luxembourg -2



• Do you think you will be doing the same or comparable work for a different employer within the next 6 months?

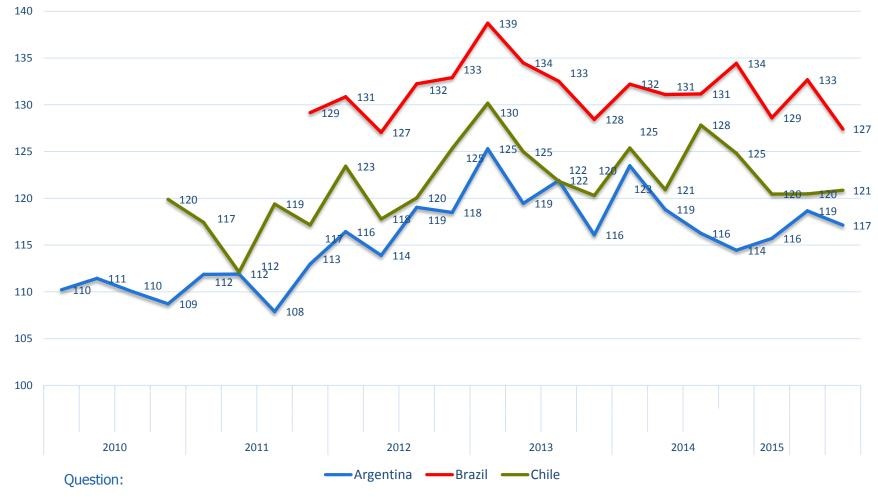
• Do you think you will be doing different work for a different employer within the next 6 months?

## mobility drops in US -3; Canada -7; Mexico -2



- Do you think you will be doing the same or comparable work for a different employer within the next 6 months?
- Do you think you will be doing different work for a different employer within the next 6 months?

## mobility drops in Brazil (-6); Argentina (-2); Chile +1



• Do you think you will be doing the same or comparable work for a different employer within the next 6 months?

• Do you think you will be doing different work for a different employer within the next 6 months?

## mobility Australia +1; New Zealand -1



• Do you think you will be doing the same or comparable work for a different employer within the next 6 months?

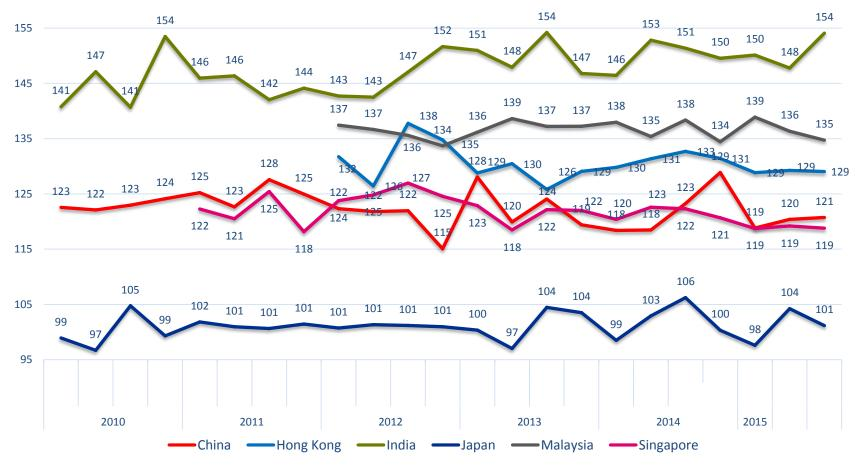
• Do you think you will be doing different work for a different employer within the next 6 months?

# mobility went up in Sweden (+2); mobility down in Denmark (-3) and slightly decreased in Norway (-1)



- Do you think you will be doing the same or comparable work for a different employer within the next 6 months?
- Do you think you will be doing different work for a different employer within the next 6 months?

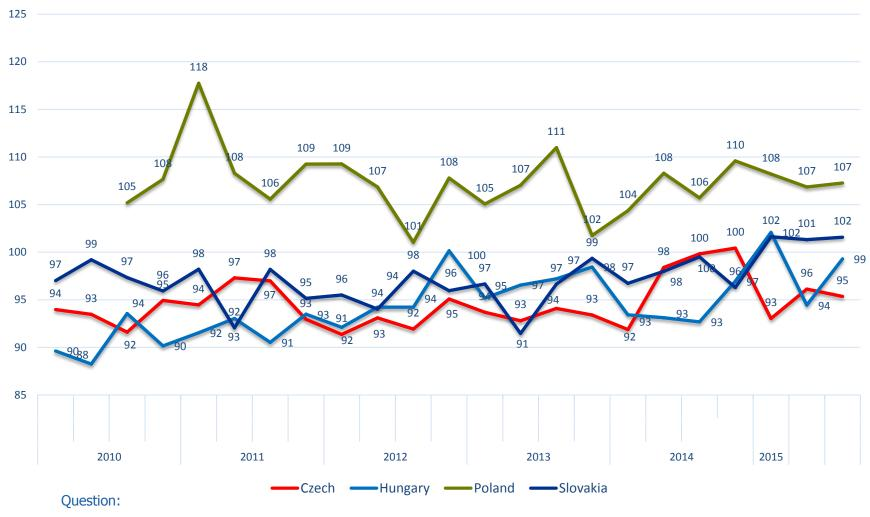
## mobility India +6; China +1; Japan -3; Malaysia -1; Hong Kong & Singapore flat



#### Question:

- Do you think you will be doing the same or comparable work for a different employer within the next 6 months?
- Do you think you will be doing different work for a different employer within the next 6 months?

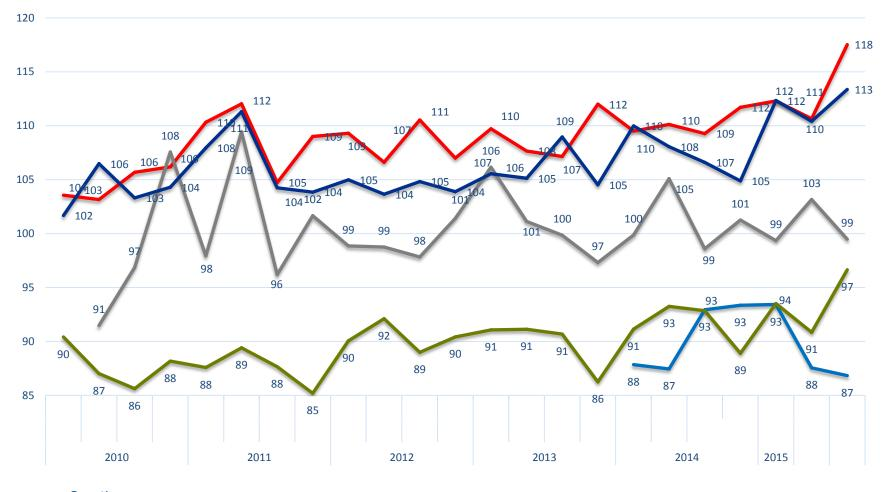
## mobility up in Hungary (+5) & Slovakia (+1); Czech Republic -1; Poland flat



- Do you think you will be doing the same or comparable work for a different employer within the next 6 months?
- Do you think you will be doing different work for a different employer within the next 6 months?

#### ה randstad

## mobility up France (+7), Germany (+6), UK (+3); down in Switzerland (-4) & Austria (-1)

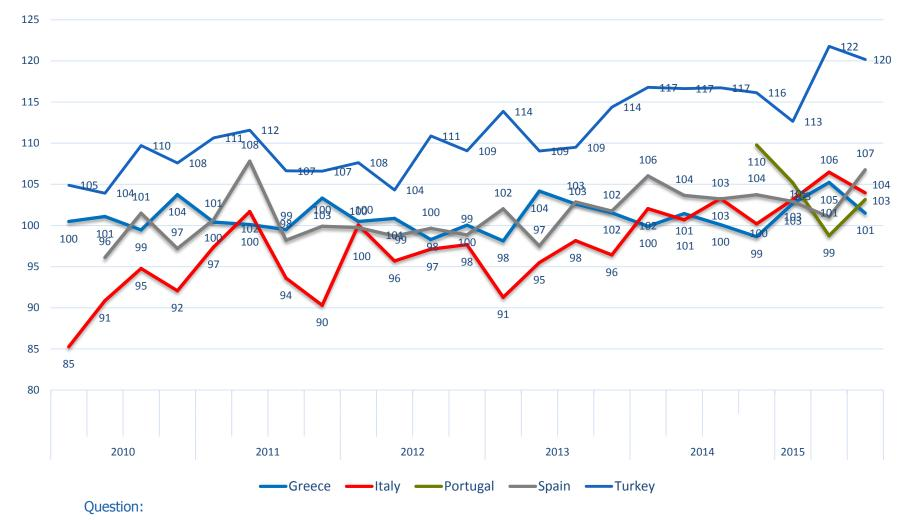


Question: — Austria — France — Germany — Switzerland — UK

• Do you think you will be doing the same or comparable work for a different employer within the next 6 months?

• Do you think you will be doing different work for a different employer within the next 6 months?

# mobility up Spain (+6) & Portugal (+4); down in Greece (-4), Turkey & Italy (-2)



• Do you think you will be doing the same or comparable work for a different employer within the next 6 months?

• Do you think you will be doing *different work for a different employer* within the next 6 months?

Randstad Workmonitor 2015 wave 3 - September 2015

## **ACTUAL JOB CHANGE**



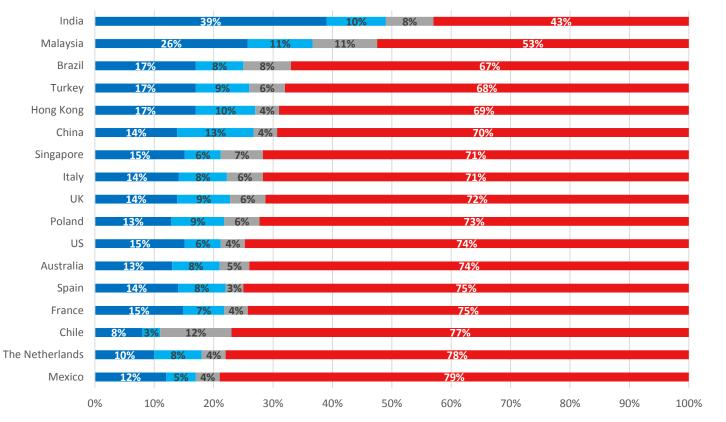
## actual job change flat at 24%



#### Question:

Have you changed jobs during the past six months? If you have started working in your first job during the past six months, this is not a change of employment/employer; please fill in "no"

## actual job change highest in India and Malaysia



Job change jumped in Malaysia, Turkey and India. In Hungary, Portugal and Italy the job change also increased compared to last quarter.

In Sweden and China the job change decreased.

nr randstad

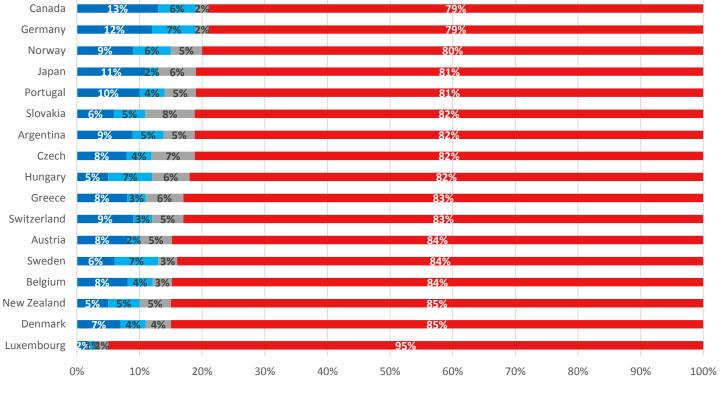
#### ■ Yes, I currently work in a comparable position at another employer

- Yes, I currently work in a different position at the same employer
- Yes, I currently work in a different position at a different employer
- No, I did not change positions or employers during the past 6 months

#### Question: Have you changed jobs during the

#### Have you changed jobs during the past six months?

## actual job change lowest in Luxembourg



■ Yes, I currently work in a comparable position at another employer

Yes, I currently work in a different position at the same employer

■ Yes, I currently work in a different position at a different employer

■ No, I did not change positions or employers during the past 6 months

#### Question: Have you changed jobs during the past six months?

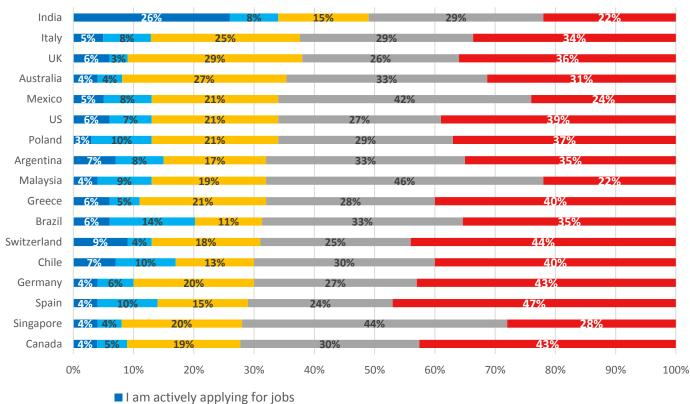
### nr randstad

Randstad Workmonitor 2015 wave 3 - September 2015

## **JOB CHANGE APPETITE**



## India highest appetite for job change



Compared to last quarter, the job appetite increased in Czech Republic, India and the UK.

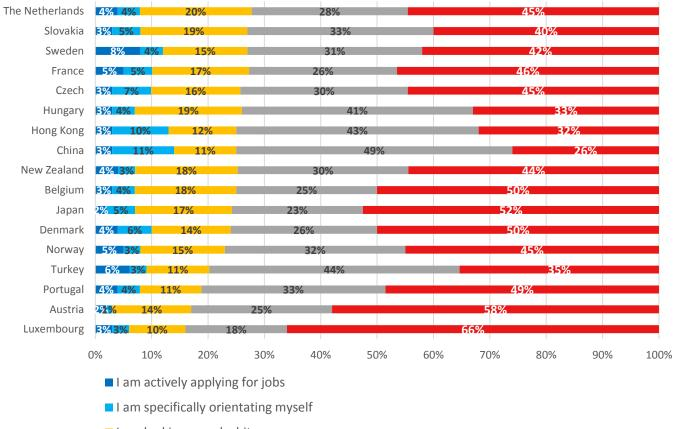
Canada, Slovakia, Malaysia and Denmark show a decrease in appetite compared to last quarter.

- I am specifically orientating myself
- I am looking round a bit

I am not actively doing so

- I am not actively doing so, but if something were to come up I would be open to it
- **Question:**
- To what extent are you currently looking for another job?

# Luxembourg and Austria show lowest appetite for job change



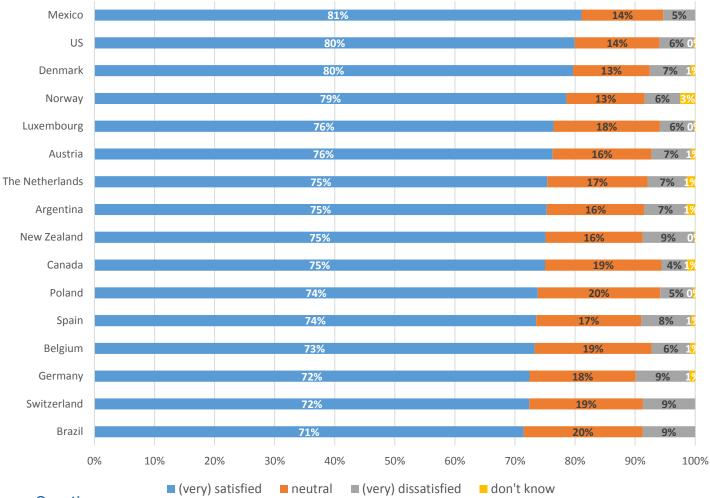
- I am looking round a bit
- I am not actively doing so, but if something were to come up I would be open to it
- Question: I am not actively doing so

#### To what extent are you currently looking for another job?

## **JOB SATISFACTION**



## job satisfaction (1)



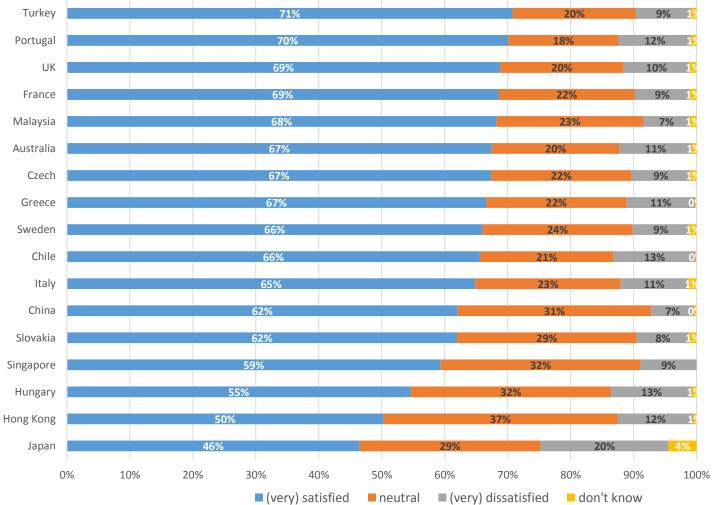
Job satisfaction increased in Spain, New Zealand, Denmark, Japan and Greece.

Job satisfaction decreased in Singapore.

#### Question:

How satisfied are you in general about working with your current employer?

## job satisfaction (2)



#### Question:

How satisfied are you in general about working with your current employer?

### nr randstad

Randstad Workmonitor 2015 wave 3 - September 2015

## ABOUT THE RANDSTAD WORKMONITOR

## background to the Randstad Workmonitor (1)

- The Randstad Workmonitor was launched in the Netherlands in 2003, then in Germany, and now covers 34 countries around the world. The last country to join was Portugal in 2014. The study encompasses Europe, Asia Pacific and the Americas. The Randstad Workmonitor is published 4 times a year, making both local and global trends in mobility visible over time.
- The Workmonitor's Mobility Index, which tracks employee confidence and captures the likelihood of an employee changing jobs within the next 6 months, provides a comprehensive understanding of sentiments and trends in the job market. Besides mobility, the survey addresses employee satisfaction and personal motivation as well as a rotating set of themed questions.

## background to the Randstad Workmonitor (2)

 The study is conducted online among employees aged 18-65, working a minimum of 24 hours a week in a paid job (not self-employed). Minimum sample size is 400 interviews per country. The Survey Sampling International (SSI) panel is used for sampling purposes. The third wave of 2015 was conducted between 20 July - 4 August 2015, in the following countries:

Argentina	Czech Republic	Italy	Singapore
Australia	Denmark	Japan	Slovakia
Austria	France	Luxembourg	Spain
Belgium	Germany	Malaysia	Sweden
Brazil	Greece	Mexico	Switzerland
Canada	Hong Kong	New Zealand	The Netherlands
Chile	Hungary	Norway	Turkey
China	India	Poland	UK
		Portugal	US

## contact information

Randstad Holding - Group marketing & communications +31 (0)20 569 56 23 corporate.communications@randstadholding.com

media enquiries Machteld Merens machteld.merens@randstadholding.com +31 (0)20 569 17 32

research José Ortiz jose.ortiz@randstadholding.com +31 (0)20 569 19 37

